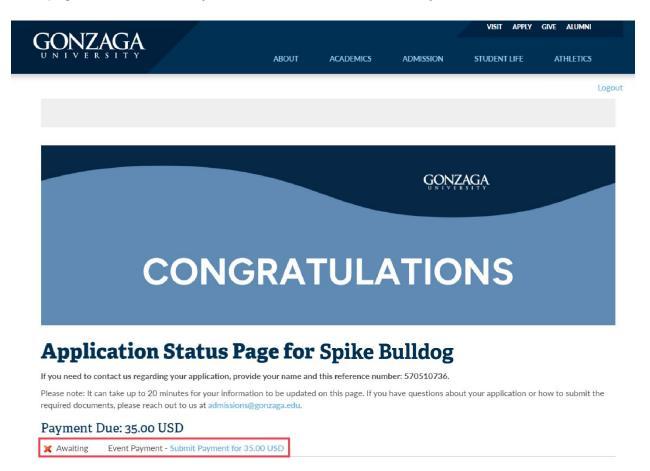
How to Pay your GEL Day Fee

1. After submitting GEL Registration form, you will be redirected to your application portal homepage. Select "Submit Payment for 35.00 USD" under the Payment Due section.

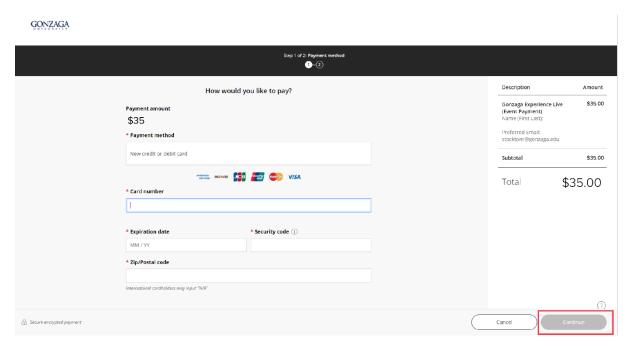


2. This will take you the Event Payment page. Select "Submit Payment."

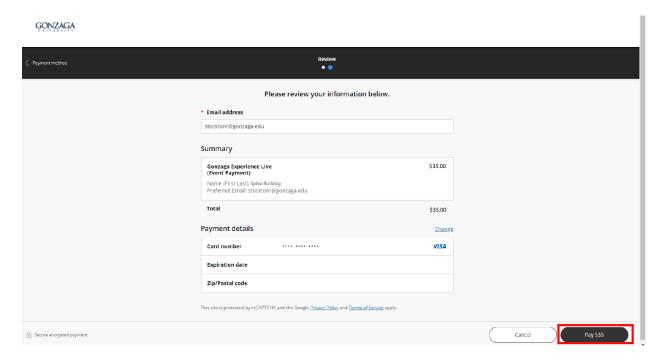
Submit Payment



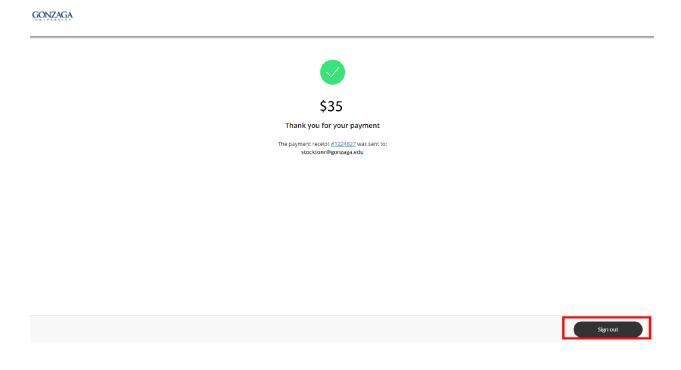
3. This will take you to Cashnet, our secure online payment portal. Enter your credit or debit card information and click "Continue."



4. Review your card information and click "Pay \$35."



5. You will then be taken to this confirmation page. Click "Sign out."



6. You will then be redirected to your application portal. You will notice under "Recent Activities," that there has been an Event Payment Received for 35.00 USD.

Recent Activities

Date	Details
02/13/2024	Payment Received: 35.00 USD Event Payment
	·

7. You will receive an email confirmation similar to this example. The description will be Event Payment and the amount will be \$35.00

Receipt Number: 1224827

eMarket Location Date: 02/14/2022

Description	Amount	
Gonzaga Experience Live (Event Payment) Name (First Last): Spike Bulldog Preferred Email: stocktonr@gonzaga.edu		\$35.00
	Total	\$35.00
Payments Received		Amount
CC Visa XXXXXXXXXXXXXXXXXXXXXXXXXXXXXXXXXXXX		\$35.00
	Total	\$35.00

Thank you for the payment.

You have now completed your GEL payment! If you have issues with payment or have questions, please email gel@gonzaga.edu or call (509) 313-6483. We look forward to welcoming you to campus in April!