# FIRST DESTINATION SURVEY REPORT

CLASS OF 2021-2022

GONZAGA | Career & Professional Development





#### **Table of Contents**

Table of Contents	Gonzaga University Class of 2021-2022: Graduates24
Acknowledgments2	College of Arts & Sciences25
Executive Summary3	Beyond Gonzaga: Dana26
	School of Business Administration27
Gonzaga University Class of 2021-2022:	School of Education28
Undergraduates and Graduates7	Beyond Gonzaga: Landon29
Undergraduate and Graduate Outcomes by School or College	School of Engineering & Applied Science30
College	School of Leadership Studies31
Conzaga University Class of 2021 2022	School of Nursing & Human Physiology32
Gonzaga University Class of 2021-2022: Undergraduates	Graduates - Outcomes by School / College and Major 33
Beyond Gonzaga: Lucas10	
College of Arts & Sciences11	<b>2021-2022 Report Notes</b> 36
	<b>2021-2022 Report Notes</b>
College of Arts & Sciences11	
College of Arts & Sciences	Top Employers and Organizations37
College of Arts & Sciences	Top Employers and Organizations37 Top Internship Organizations38
College of Arts & Sciences	Top Employers and Organizations
College of Arts & Sciences	Top Employers and Organizations
College of Arts & Sciences	Top Employers and Organizations
College of Arts & Sciences	Top Employers and Organizations



#### Acknowledgments

Career & Professional Development (CPD) would like to express sincere appreciation to all of our colleagues and stakeholders who helped collect and compile this information. Special thanks to:

- Maxwell Kwenda, University Registrar and Director of Institutional Research, who assisted in securing graduate school information from the National Student Clearinghouse.
- Mel McNair-Davis, Budget & Research Specialist in CPD, who scrubbed data, kept the collection process on target for our December 31, 2022 deadline, and re-designed this report.
- Molly Ayers, Assistant Dean, Center for Community Engagement, for providing data related to graduates in volunteer service.
- Molly Spilker, Office Assistant in CPD, who tirelessly called graduates throughout the year to obtain their first destination information.
- Administrators, academic deans, academic department chairs, faculty and staff for providing information related to the first destinations of our graduates.

The Gonzaga University Career & Professional Development Team

- O. Ray Angle, Assistant Vice President for Career & Professional Development
- Katherine Brackmann, Assistant Director, Graduate & Professional School Engagement
- Jonathan Byers, Director, Career Education
- Kareena Byrd, Recruitment Coordinator
- Karen Franks-Harding, Manager, School of Engineering & Applied Science
- Patty Hetu-Tkacik, Recruiter-in-Residence
- Vicki Hucke, Assistant Director, Employer Engagement
- Mel McNair-Davis, Budget & Research Specialist
- Erin Shields, Director, Alumni & Employer Engagement
- Molly Spilker, Office Assistant
- Sandra Vargas, Graduate Intern



#### **Executive Summary**

The First Destination Survey Report is prepared annually by Career & Professional Development (CPD) using the guidelines developed by the National Association of Colleges and Employers (NACE). The Outcomes Success Rate for students earning degrees between July 1, 2021 and June 30, 2022 is 95.7%. Data was collected on 959 of the 1,221 graduates in the class of 2021-2022 resulting in a Knowledge Rate of 78.5%. NACE suggests a 65% knowledge rate.

#### Outcomes

The **Outcomes Success Rate** is composed of the following outcomes categories: working, continuing education, volunteering, military, and not seeking. Still seeking is not included as a success outcome.

- 95.7% Success Rate for undergraduates and graduate students (918 of 959)
- 95.1% Success Rate for undergraduate students (743 of 781)
- 98.3% Success Rate for graduate students (174 of 177)

The **Employment Rate** is the percentage of graduates working in part-time or full-time positions.

- 79.4% Employment Rate for undergraduates and graduate students (761 of 959)
- 75.5% Employment Rate for undergraduate students (590 of 781)
- 96.0% Employment Rate for graduate students (170 of 177)

The **Continuing Education Rate** is the percentage of graduates enrolled in an additional educational experience after completing their degree at Gonzaga University.

- 13.6% Continuing Education Rate for undergraduates and graduate students (130 of 959)
- 16.5% Continuing Education Rate for undergraduate students (129 of 781)
- 0.6% Continuing Education Rate for graduate students (1 of 177)

The **Volunteering Rate** is the percentage of graduates accepted into a service-related organization such as AmeriCorps, Teach for America, Jesuit Volunteer Corps, etc.

- 1.8% Volunteering Rate for undergraduates and graduate students (17 of 959)
- 2.0% Volunteering Rate for undergraduate students (16 of 781)
- 0.6% Volunteering Rate for graduate students (1 of 177)



#### **Executive Summary Continued**

The Military Rate is the percentage of graduates who entered into the United States Armed Forces.

- 0.7% Military Rate for undergraduates and graduate students (7 of 959)
- 0.8% Military Rate for undergraduate students (6 of 781)
- 0.6% Military Rate for graduate students (1 of 177)

The **Not Seeking Rate** is the percentage of graduates not seeking employment or a continuing education program. Reasons can include taking time off, traveling, taking a gap year, etc.

- 0.3% Not Seeking Rate for undergraduates and graduate students (3 of 959)
- 0.3% Not Seeking Rate for undergraduate students (2 of 781)
- 0.6% Not Seeking Rate for graduate students (1 of 177)

The Still Seeking Rate is the percentage of graduates seeking employment or acceptance into a continuing education program.

- 4.3% Still Seeking Rate for undergraduates and graduate students (41 of 959)
- 4.9% Still Seeking Rate for undergraduate students (38 of 781)
- 1.7% Still Seeking Rate for graduate students (3 of 177)

#### The Total Number of Students included in this graduating class include:

- 1,221 undergraduates and graduate students
- 1,003 undergraduate students
- 218 graduate students

#### Report Summary

- The Knowledge Rate of 78.5% exceeds the NACE suggested Knowledge Rate of 65% by 13.5 percentage points and was obtained through both graduating student survey responses and staff research.
- Data collection strategies included:
  - Surveying students in person at events, programs, and in classrooms,
  - Surveying students via an online survey tool,
  - Surveying students via telephone after graduation,



#### **Executive Summary Continued**

- Employing the assistance of colleges, schools, departments, faculty, staff and administrators to obtain and/or verify first destination data,
- Conducting online research on social media sites and organizational web pages, and,
- Obtaining graduate school attendance information from the National Student Clearinghouse (StudentTracker) database.
- The 95.7% Outcomes Success Rate was obtained by combining Employment (full and part-time), Continuing Education, Volunteer Service, Military Service, and Not Seeking (employment or continuing education) categories.
- 4.3% of graduating students were categorized as Still Seeking (employment or graduate school admission) on December 31, 2022. The Still Seeking rate for the previous year was 3.8%.
- Career & Professional Development strives to ensure that graduating students achieve an annual Still Seeking (Unemployment) Rate that is no more than three percentage points above the average national unemployment rate in December of the graduating class year. The national unemployment rate in December 2022 was 3.5% so the Gonzaga University Still Seeking Rate of 4.3% is 0.8% more than the national average.
- The Continuing Education Rate for 2021-2022 is 13.6%. This is a 6.1% decrease from the 2020-2021 rate of 19.7%.
- The First Destination Survey Report includes employment information for some respondents that were employed in the same role prior to starting their education. This is particularly true for graduate students.
- Salary calculations are based on hourly and annual wage information converted into United States dollar values where applicable; monthly volunteer stipends are not included.
- Top cities are reported as "Metropolitan Statistical Areas," following standards set by the U.S. Census Bureau.
- In 2018-2019 and 2019-2020, Seattle displaced Spokane as the top first destination city. In 2020-2021, Spokane again topped the list as Gonzaga University's top First Destination city by margin of only 25. This year, Seattle once again reclaimed the top spot for the class of 2021-2022.
- The top seven employers/organizations that hired Zags are Gonzaga University (19), Providence Health & Services-Swedish (18), Deloitte (17), Boeing / UW Medicine (two-way tie of 14), and PwC / Spokane Public Schools (two-way tie, 10).
- The average salary for the 2021-2022 graduating class (both undergraduates and graduates) is \$67,911. This is an increase of \$4,452 from 2020-2021.
- For undergraduate degrees, the average salary is \$66,126 which is a \$6,240 increase from the previous year.



#### **Executive Summary Continued**

- For graduate degrees, the average salary is \$76,542 which is a \$6,439 decrease from the previous year.
- The following graphs and tables provide outcomes success data for undergraduate and graduates by college or school. When available, CPD has also provided information on top geographic locations (city and state), top employers/organizations, and average salaries. For any questions after reviewing this report, please contact Career & Professional Development at 509.313.4234 to speak with me.

#### O. Ray Angle, Assistant Vice President

Career & Professional Development Gonzaga University angle@gonzaga.edu (509) 313-4234



#### **Top Employers**

- 1. Gonzaga University 19
- 2. Providence Health & Services Swedish 18
- 3. Deloitte 17
- 4. Boeing / UW Medicine (two-way tie) 14
- 5. PwC / Spokane Public Schools (two-way tie) 8

### Average Salary \$67,911 Based on 216 respondents

#### **Top Cities**

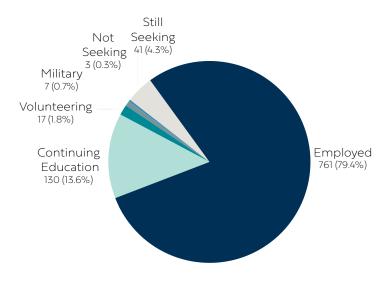
- 1. Seattle, WA 282
- 2. Spokane, WA 228
- 3. Portland, OR 41
- 4. San Francisco, CA 35
- 5. Los Angeles, CA 31

#### Gonzaga University Class of 2021-2022

Undergraduates and Graduates

#### **Success** Rate







#### Gonzaga University Class of 2021-2022

Undergraduate and Graduate Outcomes by School or College

2021-2022 Undergraduate and Graduate Students	# of Graduates	# of Respondents	% Knowledge Rate	# Employed	% Employed	# Continuing Education	% Continuing Education	# Volunteering	% Volunteering	# Military	% Military	# Not Seeking	% Not Seeking	# Still Seeking	% Still Seeking	% Outcomes Success Rate
Gonzaga University	1221	959	78.5%	761	79.4%	130	13.6%	17	1.8%	7	0.7%	3	0.3%	41	4.3%	95.7%
College of Arts and Sciences	445	307	69.0%	195	63.5%	71	23.1%	14	4.6%	6	2.0%	0	_	21	6.8%	93.2%
School of Business Administration	333	279	83.8%	232	83.2%	38	13.6%	2	0.7%	1	0.4%	1	0.4%	5	1.8%	98.2%
School of Education	77	52	67.5%	45	86.5%	5	9.6%	0	-	0	-	1	1.9%	1	1.9%	98.1%
School of Engineering & Applied Science	159	155	97.5%	140	90.3%	11	7.1%	0	-	0	_	0	-	4	2.6%	97.4%
School of Leadership Studies	63	52	82.5%	47	90%	1	1.9%	1	1.9%	0	-	1	1.9%	2	3.8%	96.2%
School of Nursing & Human Physiology	144	114	79.2%	102	89.5%	4	3.5%	0	-	0	_	0	-	80	7.0%	93.0%



- 1. Providence Health & Services-Swedish — 16
- 2. UW Medicine 14
- 3. Boeing 12
- 4. United States Armed Forces— 6

### Average Salary \$66,126

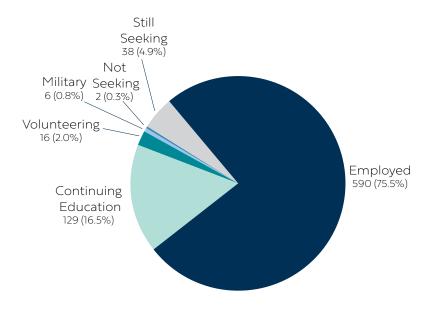
Based on 179 Respondents

#### **Top Cities**

- 1. Seattle, WA 229
- 2. Spokane, WA 172
- 3. San Francisco, CA 33
- 4. Portland, OR 32
- 5. Los Angeles, CA 26

# Gonzaga University Undergraduate Class of 2021-2022







#### **LUCAS**

Fellow for Great Oaks Legacy Charter Schools

#### **AMERICORPS**

I think my purpose in life is to help support others around me, and provide care, comfort, and safety for vulnerable populations. Personally, I think success is finding happiness with myself, with the people I surround myself with, and with my professional and personal path. I've noticed that I feel happiest when I'm uplifting the people around me. I know the pain and loneliness of feeling un-ordinary and like an outcast, and I want to be able to help people realize that they can heal from their past and live out an individualized future for themselves. Also, being a shoulder to lean on can change lives, so I want to be that person for others. Uniqueness should be celebrated, not shamed, and I'm going to make it a goal of mine to help people, and especially young people, see their differences as valuable.



- 1. United States Armed Forces 6
- 2. AmeriCorps 4
- Gonzaga University / ScribeAmerica / UW Medicine (three-way tie) — 3

Subsequent employers not reported to protect student anonymity

### Average Salary \$49,907

Based on 49 Respondents

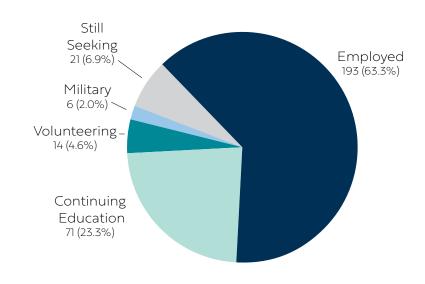
#### **Top Cities**

- 1. Spokane, WA 69
- 2. Seattle, WA 55
- 3. San Francisco, CA 20
- 4. Washington, DC 13
- 5. Los Angeles, CA 9

#### College of Arts & Sciences

Undergraduates







#### **GIFTY**

Mergers & Acquisitions Consultant **WEST MONROE** 

During my time at Gonzaga University, I learned a lot about the true value of friendships. From the first day on campus to graduation day, I was surrounded by individuals who made me laugh, work hard, and become a better person. There was never a time during my undergraduate experience when I felt helpless—the community around me taught me how to persevere and grow.

I am now working as a consultant for West Monroe in Seattle. While being part of a technology consulting firm can be very fast-paced, I feel well-equipped to tackle any challenges and tasks that will arise. By being a good listener, I absorbed so much from my experiences at Gonzaga University. Attending various programming around Gonzaga and pairing it with the rich knowledge I gained in the classroom, I learned so much about what I want to do and who I want to surround myself with.

The way this school has shaped me is beyond words. I am greatly appreciative of my friends, faculty, and the countless other individuals who made this place such a loving and fruitful environment.



#### **Top Employers**

- 1. Deloitte 5
- 2. Brighton Jones / Moss Adams / West Monroe (three-way tie) 4
- 3. Amazon / EY / Grant Thornton LLP (three-way tie) 3

Subsequent employers not reported to protect student anonymity

# Average Salary \$62,194 Based on 34 Respondents

#### **Top Cities**

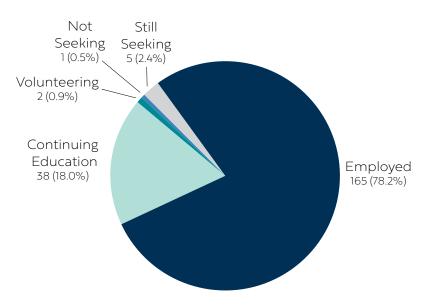
- 1. Seattle, WA 80
- 2. Spokane, WA 62
- 3. Los Angeles, CA 13
- 4. Denver, CO 10
- 5. Portland, OR 7

#### School of Business Administration

Undergraduates

#### **Success** Rate





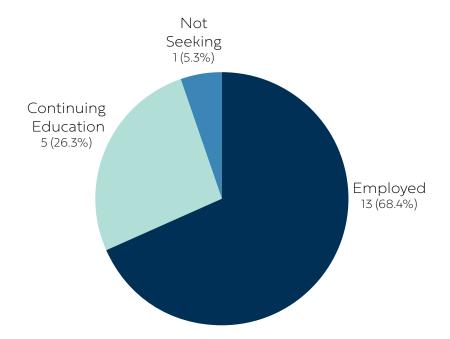


#### **School of Education**

Undergraduates

# Success Rate Mased on 19

Respondents



#### **Top Employer**

#### Spokane Public Schools — 2

Subsequent employers not reported to protect student anonymity

Average Salary \$57,010

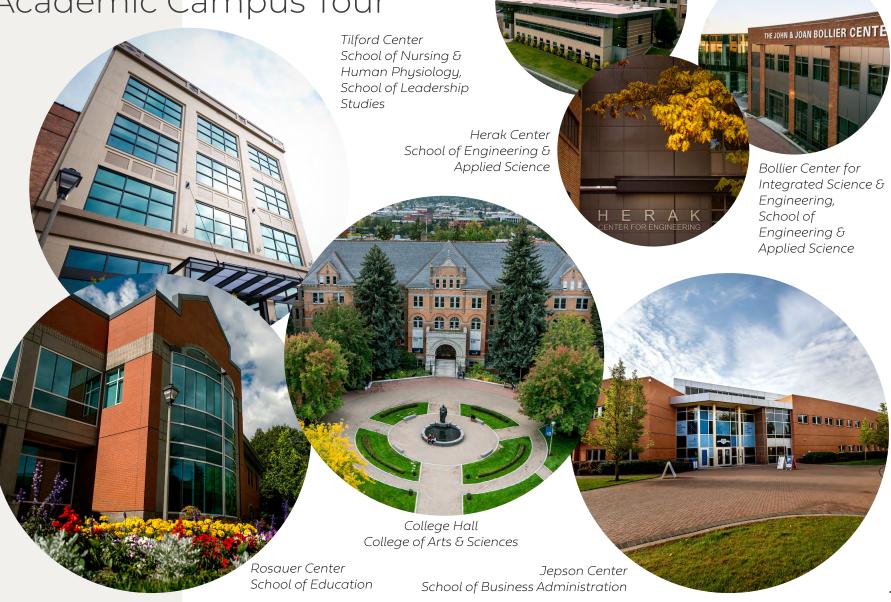
**Top Cities** 

- 1. Spokane, WA 8
- 2. Seattle, WA 2

Subsequent cities not reported to protect student anonymity

#### **Gonzaga University**

Academic Campus Tour



PACCAR

School of Engineering &

Applied Science



#### **KATRINA**

Masters in Structural Engineering **STANFORD UNIVERSITY** 

There I was stomping my feet on the bleachers in the student section lost in the frenzy of another Gonzaga home victory. 'Zag for Life', I thought to myself. And then all of a sudden it was over.

Gonzaga University, with its emphasis on forming the whole person, not just the student, was a perfect fit for me. As I pursued and ultimately earned my Bachelors of Science degree in Civil Engineering, I was also presented with many opportunities to help others. Whether it was tutoring, volunteering at a day care for young mothers, or grading papers, there was never a shortage of ways to grow and serve.

So many professional doors opened. I did three consecutive summer internships at KPFF, an engineering design firm in Seattle. There I realized I wanted to pivot to Structural Engineering and that has led me to graduate school and a spot on the campus of Stanford University.

While my professional journey is really just about to begin, the building blocks have been laid and a solid foundation established. It's what every engineer strives for and I am blessed to be living it out.



#### **Top Employers**

- 1. Boeing 11
- 2. Microsoft 5
- 3. DCI Engineers /
  James Hardie 3

Subsequent employers not reported to protect student anonymity

# Average Salary \$77,866

#### **Top Cities**

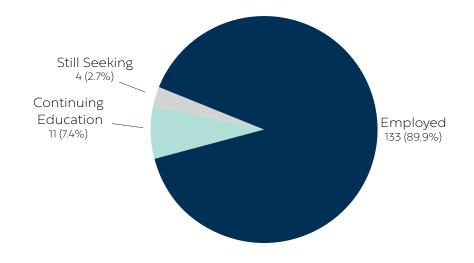
- 1. Seattle, WA 53
- 2. Spokane, WA 16
- 3. Portland, OR 12
- 4. San Francisco, CA 5


### School of Engineering & Applied Science

Undergraduates

#### **Success** Rate







#### **SAMRIDHI**

Pediatric Intensive Care Nurse **MULTICARE HEALTH SYSTEM** 

Gonzaga helped me reach my goals in so many ways. I was able to find out who I am and my life purpose here. I found my passion for leadership and mentoring other students through BRIDGE and being a Scholar Lead for the Washington State Opportunity Scholarship. Also, being an Act Six Scholar was an amazing leadership opportunity for me on campus. We worked very closely with Career and Professional Department where they would come speak to us every few weeks in our class to help us with our resumes and cover letters.

Gonzaga also helped me move closer to helping others through nursing by helping me figure out my passion and giving me a great networking system. Through Career and Professional Development, I was able to network at nursing specific career fairs and meet future employers.

Career and Professional Development was very supportive throughout my time at Gonzaga. I even was able to get a private room for my interview there. I am so appreciative of the staff there who helped me get to where I am today.



#### **Top Employers**

- 1. Providence Health & Services-Swedish 15
- 2. UW Medicine 11
- 3. MultiCare Health System / Seattle Children's Hospital (two-way tie) 4
- 4. Oregon Health Sciences University 3

Subsequent employers not reported to protect student anonymity

# Average Salary \$74,914 Based on 39 Respondents

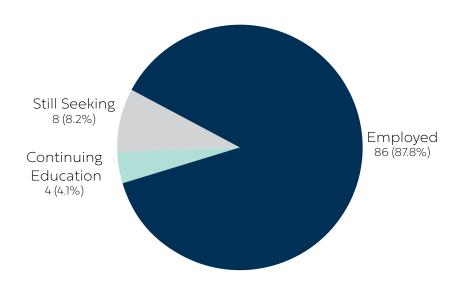
#### **Top Cities**

- 1. Seattle, WA 39
- 2. Spokane, WA 17
- 3. Portland, OR 6
- 4. San Francisco, CA 5
- 5. San Diego, CA 4

### School of Nursing & Human Physiology

Undergraduates







#### Gonzaga University Class of 2021-2022

Undergraduates - Outcomes by School / College and Major

2021-2022 Undergraduates	# of Graduates	# of Respondents	% Knowledge Rate	# Employed	% Employed	# Continuing Education	% Continuing Education	# Volunteering	% Volunteering	# Military	% Military	# Not Seeking	% Not Seeking	# Still Seeking	% Still Seeking	% Outcomes Success Rate
Gonzaga University	1003	781	77.9%	590	75.5%	129	16.5%	16	2.0%	6	0.8%	2	0.3%	38	4.9%	95.1%
College of Arts and Sciences	443	305	68.8%	193	63.3%	71	23.3%	14	4.6%	6	2.0%	0	-	21	6.9%	93.1%
Applied Mathematics	10	7	70.0%	4	57.1%	2	28.6%	1	14.3%	0	-	0	-	0	-	100%
Art	1	1	100%	1	100%	0	-	0	-	0	-	0	-	0	-	100%
Biochemistry	21	16	76.2%	6	37.5%	8	50.0%	0	-	1	6.3%	0	-	1	6.3%	93.8%
Biology	86	66	76.7%	40	60.6%	13	19.7%	4	6.1%	0	-	0	-	9	13.6%	86.4%
Broadcast and Electronic Media	9	7	77.8%	6	85.7%	0	-	0	-	0	-	0	-	1	14.3%	85.7%
Chemistry	5	2	40.0%	1	50.0%	1	50.0%	0	-	0	-	0	-	0	-	100%
Classical Civilizations	1	0	-	0	-	0	-	0	-	0	-	0	-	0	-	N/A
Communication Studies	30	21	70.0%	18	85.7%	3	14.3%	0	-	0	-	0	-	0	-	100%
Criminal Justice	2	0	-	0	-	0	-	0	-	0	-	0	-	0	-	N/A
Criminology	29	20	69.0%	10	50.0%	6	30.0%	2	10.0%	1	5.0%	0	-	1	5.0%	95.0%



2021-2022 Undergraduates	# of Graduates	# of Respondents	% Knowledge Rate	# Employed	% Employed	# Continuing Education	% Continuing Education	# Volunteering	% Volunteering	# Military	% Military	# Not Seeking	% Not Seeking	# Still Seeking	% Still Seeking	% Outcomes Success Rate
Dance	2	2	100%	1	50.0%	1	50.0%	0	-	0	-	0	-	0	-	100%
Economics	21	17	81.0%	14	82.4%	1	5.9%	0	-	0	-	0	-	2	11.8%	88.2%
English	12	8	66.7%	6	75.0%	1	12.5%	0	-	0	-	0	-	1	12.5%	87.5%
Environmental Studies	5	3	60.0%	2	66.7%	0	-	1	33.3%	0	-	0	-	0	-	100%
History	20	15	75.0%	7	46.7%	5	33.3%	1	6.7%	1	6.7%	0	-	1	6.7%	93.3%
International Studies	3	3	100%	3	100%	0	-	0	-	0	-	0	-	0	-	100%
International Studies - International Relations	11	9	81.8%	6	66.7%	1	11.1%	0	-	2	22.2%	0	-	0	-	100%
Journalism	5	4	80.0%	3	75.0%	1	25.0%	0	-	0	-	0	-	0	-	100%
Mathematics	10	7	70.0%	1	14.3%	6	85.7%	0	-	0	-	0	-	0	-	100%
Music	4	2	50.0%	1	50.0%	1	50.0%	0	-	0	-	0	-	0	-	100%
Music Education	5	2	40.0%	0	-	1	50.0%	0	-	0	-	0	-	1	50.0%	50.0%
Philosophy	6	3	50.0%	3	100%	0	-	0	-	0	-	0	-	0	-	100%
Physics	4	4	100%	2	50.0%	2	50.0%	0	-	0	-	0	-	0	-	100%
Political Science	22	15	68.2%	10	66.7%	2	13.3%	1	6.7%	1	6.7%	0	-	1	6.7%	93.3%
Psychology	71	42	59.2%	23	54.8%	15	35.7%	1	2.4%	0	-	0	-	3	7.1%	92.9%



2021-2022 Undergraduates	# of Graduates	# of Respondents	% Knowledge Rate	# Employed	% Employed	# Continuing Education	% Continuing Education	# Volunteering	% Volunteering	# Military	% Military	# Not Seeking	% Not Seeking	# Still Seeking	% Still Seeking	% Outcomes Success Rate
Public Relations	25	17	68.0%	16	94.1%	0	-	1	5.9%	0	-	0	-	0	-	100%
Religious Studies	2	1	50.0%	1	100%	0	-	0	-	0	-	0	-	0	-	100%
Sociology	17	8	47.1%	6	75.0%	1	12.5%	1	12.5%	0	-	0	-	0	-	100%
Spanish	3	2	66.7%	1	50.0%	0	-	1	50.0%	0	-	0	-	0	-	100%
Theatre Arts	1	1	100%	1	100%	0	-	0	-	0	-	0	-	0	-	100%
School of Business Administration	252	211	83.7%	165	78.2%	38	18.0%	2	0.9%	0	-	1	0.5%	5	2.4%	97.6%
Accounting	53	48	90.6%	22	45.8%	26	54.2%	0	-	0	-	0	-	0	-	100%
Business Administration	199	163	81.9%	143	87.7%	12	7.4%	2	1.2%	0	-	1	0.6%	5	3.1%	96.3%
School of Education	33	19	57.6%	13	68.4%	5	26.3%	0	_	o	-	1	5.3%	0	ı	100%
Kinesiology and Physical Education	6	4	66.7%	7	25.0%	2	50.0%	0	-	0	-	1	25.0%	0	-	100%
Special Education	13	7	53.8%	5	71.4%	2	28.6%	0	-	0	-	0	-	0	-	100%
Sport Management	14	8	57.1%	7	87.5%	1	12.5%	0	-	0	-	0	-	0	-	100%
School of Engineering & Applied Science	152	148	97.4%	133	89.9%	11	7.4%	0	_	0	-	0	-	4	2.7%	97.3%
Civil Engineering	34	34	100%	32	94.1%	1	2.9%	0	-	0	-	0	-	1	2.9%	97.1%



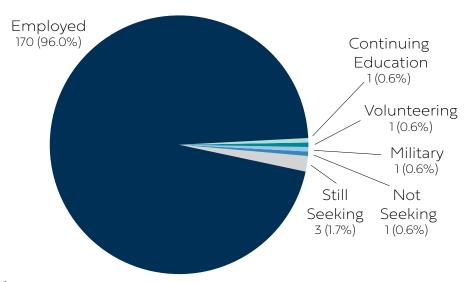
2021-2022 Undergraduates	# of Graduates	# of Respondents	% Knowledge Rate	# Employed	% Employed	# Continuing Education	% Continuing Education	# Volunteering	% Volunteering	# Military	% Military	# Not Seeking	% Not Seeking	# Still Seeking	% Still Seeking	% Outcomes Success Rate
Computer Engineering	6	6	100%	6	100%	0	-	0	-	0	-	0	-	0	-	100%
Computer Science	25	23	92.0%	20	87.0%	2	8.7%	0	-	0	-	0	-	1	4.3%	95.7%
Computer Science & Computational Thinking	14	13	92.9%	9	69.2%	3	23.1%	0	-	0	-	0	-	1	7.7%	92.3%
Electrical Engineering	13	13	100%	9	69.2%	3	23.1%	0	_	0	-	0	-	1	7.7%	92.3%
Engineering Management	9	9	100%	8	88.9%	1	11.1%	0	_	0	-	0	-	0	-	100%
Mechanical Engineering	51	50	98.0%	49	98.0%	1	2.0%	0	-	0	-	0	-	0	-	100%
School of Nursing & Human Physiology	123	98	79.7%	86	87.8%	4	4.1%	0	-	0	-	0	-	8	8.2%	91.8%
Human Physiology	40	30	75.0%	21	70.0%	4	13.3%	0	-	0	-	0	-	5	16.7%	83.3%
Nursing	83	68	81.9%	65	95.6%	0	-	0	-	0	-	0	-	3	4.4%	95.6%



#### Gonzaga University Graduate Class of 2021-2022

#### **Success** Rate





#### **Top Employers**

- 1. Gonzaga University 14
- 2. Deloitte 12
- 3. PwC 6
- 4. Ignitium / Spokane Public Schools (two-way tie) — 4
- 5. BDO USA / KPMG 3

### Average Salary \$76,542

Based on 37 Respondents

#### **Top Cities**

- 1. Spokane, WA 56
- 2. Seattle, WA 53
- 3. Portland, OR 9
- 4. Los Angeles, CA / Phoenix, AZ (two-way tie) 5

Subsequent cities not reported to protect student anonymity



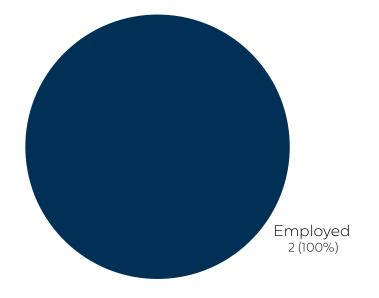


Due to small class size, top cities, organizations, and average salary are not reported to protect student anonymity.

#### College of Arts & Sciences

Graduates







#### **BEYOND GONZAGA**

Doctorate in Leadership Studies

DANA

OWNER / FOUNDER

**THRIVE GROUP** 

While I intellectually enjoyed our mandatory philosophy and theology classes, I didn't realize until much later how powerful a backdrop these disciplines are to any professional endeavor. Basically, they are indispensable. I can always learn more technical skills. But if I don't have a central "why", I'm just making noise; the world does not need more noise.

My mother and grandparents taught me that service to others is a sacred and essential piece to my humanity. Gonzaga University emphasized the same and showed me how to center service as I organize work and life. Now, I can't even think about profit margins for too long without thinking about community engagement, and I wouldn't want to. My purpose in life is to be of service to God and my fellows. So, I adapt my activities as I'm led. I currently spend my days supporting clients in their change leadership work, running several business ventures, and homeschooling my four young children.



#### **Top Employers**

- 1. Deloitte 12
- 2. PwC 6
- 3. BDO USA / Gonzaga University / KPMG / Ignitium (four-way tie) 3
- 4. RSM / Moss Adams (two-way tie) 2

Subsequent employers not reported to protect student anonymity

### Average Salary \$75,751

#### **Top Cities**


- 1. Seattle, WA 32
- 2. Spokane, WA 17
- 3. Portland, OR 2
- 4. Los Angeles, CA 3
- 5. Denver, CO / Phoenix, AZ (two-way tie) 2

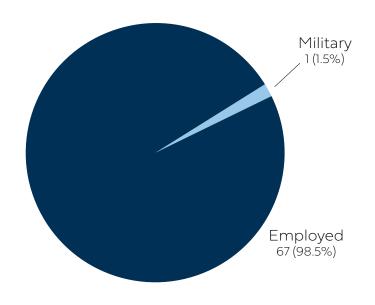
Subsequent cities not reported to protect student anonymity

#### School of Business Administration

Graduates

#### **Success** Rate





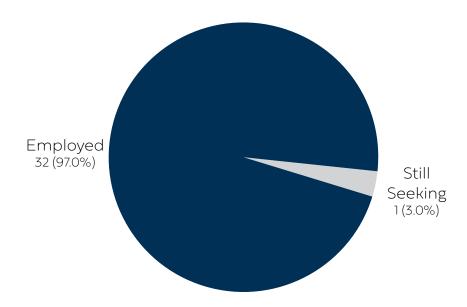


#### **School of Education**

Graduates

#### **Success** Rate

Based on 33 Respondents



#### **Top Employers**

- 1. Spokane Public Schools 3
- 2. Deer Park School District / Gonzaga University (twoway tie) — 2

Subsequent employers not reported to protect student anonymity

### Average Salary \$60,175

Based on 8 Respondents

#### **Top Cities**

- 1. Spokane, WA 16
- 2. Seattle, WA 3
- 3. Portland, OR 2

Subsequent cities not reported to protect student anonymity

#### LANDON

CLINICAL MENTAL HEALTH COUNSELOR

#### **NEUROTHERAPY NORTHWEST**

At 14 years old, I was attending a youth group career night when a mental health counselor gave a presentation on his job. I remember being absolutely enthralled by the aspects of his work and decided then and there that I wanted to do what he did; I wanted to become a counselor. In the years since then, I have come to realize that our relationships with ourselves, others, and God is what life is all about. These are the sources of light and hope in our lives. Personally, I consider my purpose in life to be uncovering that light and hope for as many people as I can.

My education at Gonzaga provided a strong foundation on which I am continuing to build on that purpose. My professors and peers opened my eyes to knowledge and perspectives that have helped me to uncover more of my own light, which I hope to use to bless the lives of others. It was a time of hard work, self-exploration, and perspective taking, all of which culminated in the confirmation that I am part of a wonderful community as well as exciting and important work. I plan to use the education I received to do what Gonzaga did for me: educate, advocate, and uplift.





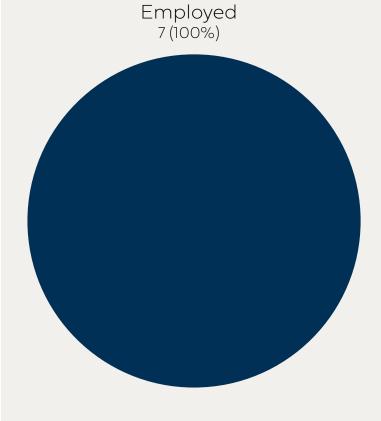
#### School of Engineering & Applied Science

Graduates



Due to the small sample size, and to protect the anonymity of graduates, no employer, city, or salary information is disclosed for this population.









#### **Top Employers**

- 1. Gonzaga University 10
- 2. Boeing 2

Subsequent employers not reported to protect student anonymity

### School of Leadership Studies

Graduates

### Average Salary \$82,260

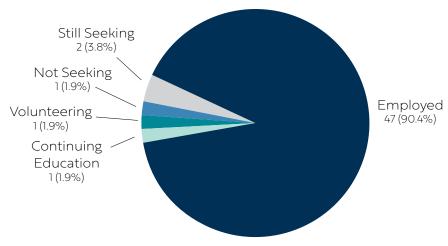
Based on 9 Respondents

### 

#### **Top Cities**

- 1. Spokane, WA 17
- 2. Seattle, WA 13
- 3. Portland, OR 3
- 4. Phoenix, AZ / Sacramento, CA (two-way tie) 2

Subsequent cities not reported to protect student anonymity






### School of Nursing & Human Physiology

Graduates







#### **Top Employers**

MultiCare Health System — 2

Subsequent employers not reported to protect student anonymity

### Average Salary \$123,400

Based on 2 Respondents

#### **Top Cities**

- 1. Spokane, WA 5
- 2. Seattle, WA 4

Subsequent cities not reported to protect student anonymity



#### Gonzaga University Class of 2021-2022

Graduates - Outcomes by School / College and Major

AY 2021-2022 Graduates	# of Graduates	# of Respondents	% Knowledge Rate	# Employed	% Employed	# Continuing Education	% Continuing Education	# Volunteering	% Volunteering	# Military	% Military	# Not Seeking	% Not Seeking	# Still Seeking	% Still Seeking	% Outcomes Success Rate
Gonzaga University	218	177	81.2%	170	96.0%	1	0.6%	1	0.6%	1	0.6%	1	0.6%	3	1.7%	98.3%
College of Arts and Sciences	2	2	100%	2	100%	0	-	0	-	0	-	0	-	0	-	100%
Theology and Leadership	2	2	100%	2	100%	0	_	0	_	0	_	0	_	0	_	100%
School of Business	81	68	84.0%	67	98.5%	0	_	0	_	1	1.5%	0	_	0	_	100%
Accountancy	25	22	88.0%	21	95.5%	0	_	0	_	1	4.5%	0	_	0	_	100%
American Indian Entrepreneurship	4	1	25.0%	1	100%	0	-	0	-	0	_	0	-	0	-	100%
Business Administration	41	35	85.4%	35	100%	0	_	0	_	0	_	0	_	0	_	100%
Taxation	11	10	90.9%	10	100%	0	_	0	_	0	_	0	_	0	_	100%
School of Education	44	33	75.0%	32	97.0%	0	-	0	-	0	-	0	-	1	3.0%	97.0%
Clinical Mental Health Counseling	3	3	100%	3	100%	0	-	0	-	0	-	0	-	0	-	100%
Educational Leadership	5	5	100%	5	100%	0	_	0	_	0	_	0	_	0	_	100%
Initial Teaching	16	10	62.5%	9	90.0%	0	_	0	_	0	_	0	_	1	10.0%	90.0%



AY 2021-2022 Graduates	# of Graduates	# of Respondents	% Knowledge Rate	# Employed	% Employed	# Continuing Education	% Continuing Education	# Volunteering	% Volunteering	# Military	% Military	# Not Seeking	% Not Seeking	# Still Seeking	% Still Seeking	% Outcomes Success Rate
Marriage and Family Counseling	4	4	100%	4	100%	0	-	0	-	0	-	0	-	0	-	100%
School Counseling	1	1	100%	1	100%	0	_	0	_	0	ı	0	_	0	_	100%
School Psychology	5	4	80.0%	4	100%	0	_	0	_	0	_	0	_	0	_	100%
Sport and Athletic Administration	8	5	62.5%	5	100%	0	_	0	_	0	_	0	_	0	_	100%
Teaching English as a Second Language	2	1	50.0%	1	100%	0	_	0	-	0	-	0	-	0	_	100%
School of Engineering & Applied Science	7	7	100%	7	100%	0	_	0	-	0	ı	0	-	0	-	100%
Transmission & Distribution	7	7	100%	7	100%	0	_	0	-	0	_	0	_	0	_	100%
School of Leadership Studies	63	52	82.5%	47	90.4%	1	1.9%	1	1.9%	0	ı	1	1.9%	2	3.8%	96.2%
Communication and Leadership	22	20	90.9%	18	90.0%	1	5.0%	1	5.0%	0	_	0	-	0	_	100%
Leadership Studies	8	7	87.5%	6	85.7%	0	_	0	_	0	-	1	14.3%	0	_	100%
Organizational Leadership	33	25	75.8%	23	92.0%	0	_	0	-	0	_	0	-	2	8.0%	92.0%
School of Nursing & Human Physiology	21	15	71.4%	15	100%	0	-	0	-	0	-	0	-	0	-	100%
Nurse Anesthesia Practice	1	0	_	0	_	0	_	0	_	0	_	0	_	0	_	N/A
Nursing	9	5	55.6%	5	100%	0	_	0	_	0	_	0	_	0	_	100%



AY 2021-2022 Graduates	# of Graduates	# of Respondents	% Knowledge Rate	# Employed	% Employed	# Continuing Education	% Continuing Education	# Volunteering	% Volunteering	# Military	% Military	# Not Seeking	% Not Seeking	# Still Seeking	% Still Seeking	% Outcomes Success Rate
Nursing Practice	10	10	100%	10	100%	0	_	0	_	0	_	0	_	0	_	100%
RN to MSN	1	1	100%	1	100%	0	_	0	_	0	_	0	_	0	_	100%



# 2021-2022 Report Notes

The following pages provide aggregate reports to help understand the most reported locations (geographic and organizational). Please note the following:

- These reports include both undergraduate and graduate Gonzaga students from the 2021-2022 class.
- Locations (organizational and/or geographic) that tied with one or more additional locations are listed
  in alphabetical order, color coded as a group, and bracketed for ease of reading.
- Multi-year comparisons reports are generated using the NACE standards beginning with the 2015-2016 graduating class. While outcome information was generated without NACE standards in previous years, they are not comparable to the years using these and have been omitted.

Mel McNair-Davis, Budget & Research Specialist

Career & Professional Development

Gonzaga University



- 1. Gonzaga University 19
- 2. Providence Health & Services Swedish 18
- 3. Deloitte 17
- -4. Boeing 14
- └─5. UW Medicine 14
- −6. PwC **−** 8
- 7. Spokane Public Schools 8
- -8. MultiCare Health System 7
- –9. United States Armed Forces 7
- -10. Microsoft 6
- -11. Moss Adams 6
- \_12. Amazon 5
- 13. BDO USA 5
- 14. KPMG 5
- 15. ScribeAmerica 5
- 16. Seattle Children's Hospital 5
- -17. West Monroe Partners 5

- -18. AmeriCorps 4
- 19. Brighton Jones 4
- 20. Grant Thornton LLP 4
- 21. Ignitium 4
- -22. Virginia Mason Franciscan Health 4
- -23. DCI Engineers 3
- 24. Expedia Group 3
- 25. EY 3
- 26. James Hardie 3
- 27. Labcorp 3
- 28. Oregon Health & Science University 3
- 29. PepsiCo 3
- -30. Spokane County 3

Organizations with the same reported number of Gonzaga graduates are sorted in alphabetical order, grouped by color, and highlighted with brackets.

# **Top Internship Organizations**

- 1. Gonzaga University — 61
- Providence Health & Services / Swedish 32
- 3. Deloitte — 24
- Spokane Public Schools 16
- PwC 15
- BDO USA 9 6.
- **-** 7. **KPMG** — 9
- U-District PT 7
- Boeing 6 .9.
- 10. Grant Thornton LLP 6
- Moss Adams 6
- $^{-}$ 12. The Borgen Project 5
- RSM USA LLP 5 13.
- 14. Washington State Department of Transportation 5
- -15 Northwestern Mutual 5

Deloitte

Gonzaga University

Organizations with the same reported number of Gonzaga graduates are sorted in alphabetical order, grouped by color, and highlighted with brackets.

Sacred Heart Hospital, part of Providence Health &

Services Health System

# **Top Continuing Education Institutions**

- 1. Gonzaga University 54
- 2. University of California 5
- 3. Arizona State University 3
- 4. Boston University 3
- 5. University of Colorado 3
- -6. Washington State University 3
- 7. Georgetown University 2
- 8. Pacific University 2
- 9. Portland State University 2
- -10. University of Washington 2



College Hall, Gonzaga University



### Why Gonzaga?

One of the recurring themes in our annual reporting is that Gonzaga University tops the charts for post-graduate institutions, internships, and employers. Why is that? There are a few factors that influence this outcome that are worth reviewing here.

### **Continuing Education**

Gonzaga University's graduate programs are natural next steps for many students who graduate with an undergraduate degree in Business Administration, Accounting, Psychology, and more. Of the students reporting Gonzaga University as their post-undergraduate destination, 73% were pursuing an advanced degree in one of three business programs (Accountancy, Business Administration, or Taxation). The remaining degree types included 13% in an education program (Initial Teaching, School Counseling, Clinical Psychology, etc.), 9% in a leadership studies program (Organizational Leadership, Communication and leadership Studies, Leadership Studies), and 5% in a law program.

# Program 10 (13%) Leadership Program Studies 4 (9%) Law Program 2 (5%) Business Program 37 (73%)

Education

Graduate Program Enrollment at Gonzaga
University from the First Destination Class of 2022

### **Employment**

Gonzaga University's high level of employment is partially due to the education opportunities provided to current Gonzaga University employees. Of the 19 students who reported Gonzaga University as their employer, 10 were current employees pursuing an additional degree.

### **Internships**

We love providing students with experiential education! That's it. When it comes to helping develop the whole person, we know that having experiences outside of the classroom can be as important as the ones that happen inside the classroom. Therefore, it makes sense that Gonzaga University offices and departments are eager to have Gonzaga University students complete internships in their areas.

## **Top Cities**

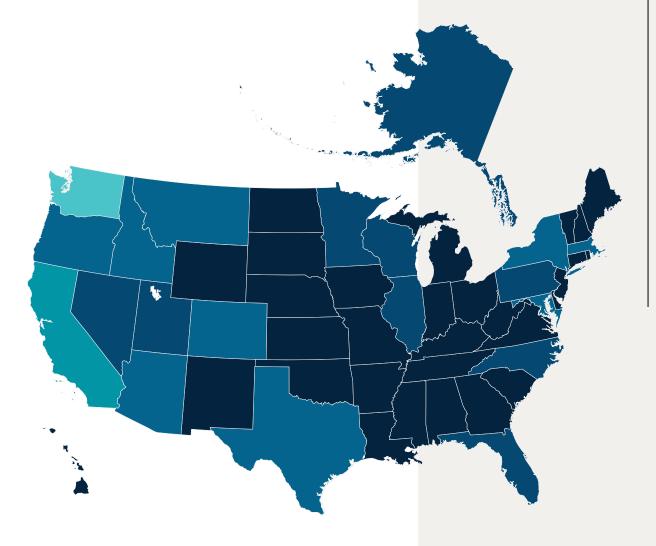
- 1. Seattle, WA 282
- 2. Spokane, WA 228
- 3. Portland, OR 41
- 4. San Francisco, CA 35
- 5. Los Angeles, CA 31
- 6. Denver, CO 23
- 7. Phoenix, AZ 19
- 8. San Diego, CA 18
- 9. Washington, DC 14
- 10. Boston, MA 13
- 11. New York City, NY 12
- 12. San Jose, CA 11
- 13. Coeur d'Alene, ID 10
- 14. Austin, TX 8
- 15. Bellingham, WA 7
- 16. Salt Lake City, UT 6
- 17. Chicago, IL 5
- 18. Sacramento, CA 5
- 19. Bozeman, MT 5
- 20. Boulder, CO 5
- 21. Tri-Cities, WA 5
- 22. Dallas, TX 5



Organizations with the same reported number of Gonzaga graduates are sorted in alphabetical order, grouped by color, and highlighted with brackets.

# **Top States**

- 1. Washington 547
- 2. California 107
- 3. Oregon 47
- 4. Colorado 36
- 5. Arizona 22
- 6. Texas 16
- 7. Idaho 14
- 8. Massachusetts 13
- 9. New York 12
- -10. District of Columbia 11
- lue11. Montana 11
- <sup>-</sup>12. Florida 7
- └─13. Utah **—** 7
  - 14. Illinois 6
  - -15. Minnesota 5
  - 16. North Carolina 5
  - -17. Pennsylvania 5
- –18. Alaska 4
- 19. Nevada 4
- 20. Wisconsin 4



Organizations with the same reported number of Gonzaga graduates are sorted in alphabetical order, grouped by color, and highlighted with brackets.



# Recruiting Organizations from 21-22

484

- 1. 2nd Watch
- 2. ACCO Engineered Systems
- 3. Actalent Services
- 4. Active Relationships Center LLC
- 5. AHBL, Inc.
- 6. AIG Life & Retirement/Corebridge
- 7. AKS Engineering and Forestry
- 8. Alaska Airlines
- 9. Aldrich CPAs and Advisors
- 10. Alegria & Company, P.S.
- 11. Alliance for Catholic Education (ACE Teaching Fellows)
- 12. AlphaSights
- 13. Alternative Behavior Strategies
- 14. Amazon
- 15. American Civil Liberties Union (ACLU)
- 16. American Credit Acceptance
- 17. American Engineering Testing
- 18. American Oncology Network
- 19. Amica Insurance
- 20. Amigos de Jesus
- 21. Amplify Consulting Partners
- 22. Anastasi, Moore & Martin, PLLC

- 23. Andersen
- 24. Anthesis Co.
- 25. Apple
- 26. Archdiocese of Seattle: Office for Catholic Schools
- 27. ARCO National Construction Northwest
- 28. Armanino LLP
- 29. Asian Law Alliance
- 30. Assure CPA
- 31. Avista Corporation
- 32. Axis Residential
- 33. Baker Tilly
- 34. Barghausen Consulting Engineers, Inc.
- 35. BASF Corporation
- 36. BCRA
- 37. BDO USA LLP
- 38. Beacon Hill Catering and Events
- 39. Bear Mountain Capital Inc.
- 40. Bellevue School District
- 41. Benefis Health System42. Bessemer Trust
- 43. Bethel School District
- 44. Bill & Melinda Gates Foundation
- 45. Billings Clinic
- 46. BNBuilders
- 47. Boeing Company
- 48. Boy Scouts of America, Inland Northwest Council

- 49. Boys & Girls Club of Spokane County
- 50. Breakthrough Silicon Valley
- 51. Brennan Center for Justice at NYU School of Law
- 52. Brighton Jones
- 53. Buckeye International
- 54. Budinger & Associates, Inc.
- 55. Bureau of Reclamation
- 56. C Speed, LLC
- 57. Cambia Health Solutions
- 58. Camp Fire Inland Northwest Council
- 59. Cancer Care Northwest
- 60. Carta
- 61. Catholic Charities Spokane
- 62. Catholic Diocese of Spokane
- 63. CBIZ
- 64. CellNetix Pathology
- 65. Centers for Medicare & Medicaid Services
- 66. Century West Engineering
- 67. Cerium Networks
- 68. Cetera Advisors LLC / Ross Consulting
- 69. Charge
- 70. CHAS Health
- 71. Chelan County Public Utility
  District
- 72. Cheney Care Center
- 73. Cheney Public Schools



74.	Chick-fil-A		Distributors, Inc.		Program
75.	Chinook Capital Advisors	106.	Cornerstone Earth Group, Inc.	137.	Echodyne Corp.
76.	City of Lacey	107.	Costco Wholesale	138.	ECLIPSE ENGINEERING PC
77.	City of Seattle Police Department	108.	Coughlin Porter Lundeen	139.	Eide Bailly LLP
78.	City Of Williston	109.	Council on Foreign Relations	140.	Eight Eleven Group - Parent
79.	City Year	110.	Crux		Company of Brooksource,
80.	Clark Nuber	111.	Cultural Vistas	7/7	Medasource & Calculated Hire
81.	Clark's Fork Restaurant	112.	Davenport Hotels	141.	Electrical Reliability Services
82.	Clearwater Paper Corporation	113.	David Evans and Associates, Inc.	142.	Elite Home Health and Hospice
83.	CliftonLarsonAllen LLP	114.	Davido Consulting Group	143.	Energy Northwest
84.	CM Design Group, LLC	115.	DaVita	144.	ENGIE Impact
85.	Coffman Engineers, Inc.	116.	DCI Engineers	145.	Enterprise Holdings
86.	Cogent Infotech	117.	Delap	146.	Epic
87.	College Place Public Schools	118.	Deloitte	147.	Esri Event Dente
88.	College Possible Washington	119.	Department of Energy	148.	Event Rents
89.	College Success Foundation		(Washington, DC)	149.	EvergreenHealth
90.	Colmac Coil Manufacturing, Inc.	120.	Devco Engineering, Inc.	150.	Expeditors  Expeditors
91.	Columbia Bank	121.	DHL	151.	Express Employment Professionals - Spokane
92.	Columbia Legal Services	122.	Dibble Engineers, Inc.	152.	Fairwinds Spokane
93.	Columbia Riverkeeper	123.	Dingus, Zarecor & Associates	153.	Family Resource Home Care
94.	Commellini Estate	124.	DJ&A, P.C.	154.	Fast Enterprises, LLC
95.	Commerce Architects	125.	DMK Productions	155.	Fastenal Company
96.	Committee to Elect Ann Marie	126.	DocuSign	156.	Fastkart Indoor Speedway
	Danimus	127.	Dodger Stadium	157.	FBI
97.	Commonwealth Associates, Inc.	128.	Dorian Studio	158.	Federal Defender Services of
98.	Communities In Schools of	129.	DOWL, LLC	150.	Idaho
00	Spokane County	130.	Downtown Emergency Service	159.	Fisher Construction Group
99.	Community Colleges of Spokane	171	Center (DESC)	160.	Fisher Investments
100.	Community Link Consulting	131.	Dyal Capital	161.	Fisher's Technology
101. 102.	Comprehensive Healthcare Confluence Health	132. 133.	E&J Gallo Winery	162.	Foot & Ankle Clinic of Spokane
			Earthjustice	163.	Framatome Inc.
103.	Connor Group Con-solatio	134. 135.	East Valley School District 361	164.	Franciscan Volunteer Ministry
104.			Eastern State Hospital	165.	FrancisCorps
105.	Consolidated Electrical	136.	Echo Springs Transitional Studies		



166. FRANK, RIMERMAN & CO., L.L.P. 195. HCL America, Inc. 227. KeyTronic	
167. Fred Hutchinson Cancer Research 196. Heartland LLC 228. KHQ/SWX	
Center 197. Heber Hatchets 229. Kiewit	
168. Fresenius Medical Care North 198. Hecla Mining Company 230. Kimley-Horn	
America 199. Helping Hands Inc 231. KiwiBot	
169. Frontier Behavioral Health 200. Heritage Health 232. Knife River Corporation	ı - NW
170. Fruci & Associates 201. Herzog Family Center 233. Kootenai Health	
171. Future Al 202. Hi 5 Orthodontics 234. KPFF Special Projects	
172. Gallagher 203. Holy Family Catholic School 235. KPMG LLP	
173. Garmin 204. Horrocks Engineers 236. Krista Colleagues Globa	al Service
174. Generation Alive 205. HP Inc Grant Program	
175. Genesis Marketing 206. Huntwood Cabinets 237. KXLY Broadcast Group	
176. Gensco 207. Idaho State Police 238. Labor and Industries, S	
177. GeoEngineers Inc. 208. Innovia Foundation 239. Lakeside Companies (F	
178. Global Neighborhood Thrift 209. Insight Global Lakeside Capital Group	-
179. GMC Commissioning, Inc 210. Institute of International 240. Law Offices of Alesha S	truthers
180. Goldman Sachs Education (IIE) 241. Leadership Spokane	
181. Gonzaga Preparatory School 211. Internal Revenue Service (IRS) 242. Leffel, Otis & Warwick,	J.S.
182. Gonzaga University 212. Interurban Development 243. Lenovo	
183. Google, Inc. 213. Island Health 244. Liberty Mutual Insuran	ce
184. Graham Group US Inc. 214. Issaquah School District 245. Lite-Check	
185. Grandinetti & Barton, P.S. 215. Itron 246. Logan Health	
186. Grant Thornton 216. Jacobs Engineering 247. Love In Home Senior C	
187. Great West Engineering, Inc. 217. James W. Fowler Co 248. Lutheran Community S	Services
218. Janicki Industries	d Dotroot
189. GSE Construction 219. Janus Youth Programs 249. Lutherwood Camp and Center	ı Retreat
190. Guatemala Relief Assistance for Children's Education Services 220. JEBCommerce 250. Maggie's Place	
(GRACES)  221. Jesuit Volunteer Corps 251. Maids of Movher/Movh	ner
191. H/Advisor Abernathy (formerly 222. Jesuit Volunteer Corps Northwest 252. Make-A-Wish Alaska ar	
Abernathy MacGregor) 223. JLL Capital Markets Washington	
192. Habitat for Humanity-Spokane 224. Journey Discovery Center 253. MAQ Software	
193. Hamilton Construction Co 225. Kaiser Aluminum 254. Maryknoll Lay Missione	ers:
194. Harder Mechanical Contractors 226. Kaiser Permanente 255. MassMutual Northwes	t



256.	Mathnasium of Spokane South	287.	Northwest Construction, Inc.	316.	Pinegrove Public Relations
257.	Max J. Kuney Company	288.	Northwest CPA Group	317.	Pipl
258.	Maxim Healthcare - Spokane	289.	Northwest Indian Fisheries	318.	Plug Power
259.	McKinstry		Commission	319.	PND Engineers, Inc.
260.	McMillen Jacobs Assocaites	290.	Northwest Mediation Center	320.	Portland Police Bureau
261.	Michael W Grainey Consulting	291.	Northwestern Mutual	321.	POWER Engineers, Inc.
	LLC	292.	Northwestern Mutual Inland	322.	Precision Castparts, Structurals
262.	Michels Corporation		Northwest		Division
263.	Microsoft	293.	Numerica Credit Union	323.	Prestige Care Inc
264.	Morning Star Boys' Ranch	294.	•	324.	ProScribe
265.	Morrison-Maierle, Inc.	295.	Okanogan School District	325.	Providence Health Services -
266.	Moss Adams	296.	Oki Golf		Swedish
267.	Mountain View Gymnastics	297.	Olympic Medical Center	326.	Puget Sound Naval Shipyard
268.	Mt. Spokane 2000	298.	OpenEye/Alarm.com		and Intermediate Maintenance Facility
269.	Mukogawa Fort Wright Institute	299.	Orange Water and Sewer	327.	Pullman Regional Hospital
270.	MultiCare Health System		Authority	327. 328.	PwC
271.	MultiGreen Properties, LLC		Oroville School District #410	320. 329.	
272.	MW Consulting Engineers	301.	PACCAR	329. 330.	Quanta Subsurface Quimbee
273.	NAI Puget Sound Properties	302.			
274.	NaphCare, Inc	707	PLLC	331. 332.	R&R Heating & Air Conditioning Randall Danskin PS
275.	National Labor Relations Board		PAE Consulting Engineers PANDA EXPRESS		
276.	National Women's Law Center	304.		333.	Redhawk Group
	(Washington, DC)	305.		334.	RiverBank
277.	New Constructs		Parker Hannifin	335.	Robin Healthcare
278.	Newport Hospital & Health	307.	Pasco School District	336.	Rohealth
	Services	308.	PayneWest Insurance	337.	Ronald McDonald House Charities of the Inland Northwest
279.	Nicholas Knapton, P.S.	309.	PBS Engineering and Environmental Inc.	338.	
280.	Nike	310.	PCC Structurals	339.	
281.	NIM Group	310. 311.		340.	
282.	Nine Mile Falls School District	311. 312.	Pend Oreille County Peninsula School District	340. 341.	RSM US LLP
283.	Nordstrom				
284.	Northeast Youth Center	313.	PepsiCo	342.	RVK, Inc.
285.	Northrop Grumman Corporation	314.	Perkins & Co	343.	S2 Media
. 286.	Northwest Center	315.	Perteet, Inc.	344.	Saga Education



345.	Salem Health Hospitals & Clinics	377.	Spokane County United Way	408.	The Bear Creek School
346.	Sara Lee Frozen Bakery	378.	Spokane Public Schools	409.	The Borgen Project
347. 348.	SCAFCO Schweitzer Engineering	379.	Spokane Regional Emergency Communications	410.	The Center for Effective Philanthropy
5 10.	Laboratories Inc	380.	Spokane Regional Health District	411.	The Country Store
349.	SCJ Alliance	381.	Spokane Service Team	412.	The Extra Mile Academy
350.	ScribeAmerica	382.	Spokane Sports Commission	413.	The Lee Company
351.	Seattle Mariners	383.	Spokane Symphony	474.	The National Society of
352.	Seattle Seahawks	384.	Spokane Valley United Methodist		Leadership and Success
353.	Second Harvest		Church	415.	The Odom Corporation
354.	SeekOut	385.	SSA Marine	416.	The Warehouse Athletic Facility
355.	Selkirk MS	386.	St. Aloysius Gonzaga School	417.	The Whiting-Turner Contracting
356.	Senior Helpers Spokane	387.	St. Joseph Worker Program	(10	Co.
357.	Servco Pacific Inc	388.	St. Thomas More School	418.	Therapeutic Associates Physical Therapy
358.	ServiceNow	389.	Stacy and Witbeck, Inc.	419.	TicketsWest
359.	SGA Engineering	390.	Standish Management	420.	Timberlab
360.	Sherwin-Williams Company	391.	Starbucks Coffee Company	421.	T-O Engineers
361.	Shift Markets	392.	State of Alaska Division of	421. 422.	TOYOTA
362.	Silgan Unicep	707	Legislative Audit	423.	Toyota Motor North America -
363.	Skils'kin	393.		423.	Portland Region
364.	Skyhawks Sports Academy	394.	Steris Corporation	424.	Trane Technologies
365.	slalom	395.	Stoneway Electric Supply	425.	Transitions-Women's Hearth
366.	Snohomish County	396.	STRATA, Inc.	426.	Travelers
367.	Snohomish School District	397.	Sunset Bay Wharf	427.	Treasury4
368.	SOAR Behavior Services	398.	Sweeney Conrad P.S. Swinerton Builders	428.	Truebeck Construction
369.	Société Générale	399. 400.		429.	Turner Construction Company
370.	Sound Transit	400. 401.	Tamarack Tax & Consulting, LLC	430.	Uncommon Schools
371.	Spartan Race	401. 402.		431.	Underdog Sports Leagues
372.	SPEAR Physical Therapy	402.	Target Dath LLC	432.	Union Gospel Mission Youth
373.	Spokane Army Medical Recruiting	403. 404.	TargetPath LLC TDS Telecommunications		Outreach
77/	Station	404.	Teach For America	433.	Unitech Composites
374. 275	Spokane Club	405.		434.	United States Air Force
375.	Spokane County	400.	Texas Instruments (TI)	435.	United States Army Corps of
376.	Spokane County Sheriff's Office	407.	ichas ilisti allients (11)		Engineers - Seattle District



- 436. United States Army Healthcare
- 437. United States Department of Agriculture
- 438. United States Department of State
- 439. United States Food and Drug Administration
- 440. United States General Services Administration
- 441. United States Marine Corps Officer Selection Team
- 442. US Army Corps of Engineers
- 443. US Army Corps of Engineers Walla Walla District
- 444. US NAVY
- 445. USG
- 446. Valleyfest
- 447. Verus Investments
- 448. Vincentian Mission Corps
- 449. Vine Dahlen
- 450. Virginia Mason Franciscan Health
- 451. Vizient, Inc.
- 452. Wagstaff, Inc.
- 453. Walgreens
- 454. Walker Sands
- 455. Walmart Supply Chain
- 456. Washington Department of Labor & Industries
- 457. Washington Small Business Development Center
- 458. Washington Society of CPAs
- 459. Washington State Auditor's Office
- 460. Washington State Department of Corrections Tumwater
- 461. Washington State Department of Ecology
- 462. Washington State Department of Transportation
- 463. Washington State University
- 464. Washington State University Health Sciences | Spokane
- 465. Washington Trails Association
- 466. Washington Trust Bank
- 467. WDFW Police

- 468. Wells Fargo
- 469. West Monroe
- 470. Western Integrated Technologies
- 471. Weyerhaeuser
- 472. Whipple Consulting Engineers
- 473. White River School District
- 474. Whitman Hospital and Medical Clinics
- 475. Whittier Trust
- 476. Wilcox Farms
- 477. Wilderness Medical Staffing
- 478. Willamette View, Inc.
- 479. Williams County
- 480. Wipfli LLP
- 481. Yakima Valley Farm Workers Clinic
- 482. YMCA of the INLAND NORTHWEST
- 483. YWCA of Spokane
- 484. ZUP

# Longitudinal Comparison (2016-2022)



Overall	2016	2017	2018	2019	2020	2021	2022
Success Rate	94%	95%	95%	95.5%	89.0%	96.2%	95.7%
Working	76%	76%	76%	79.7%	77.1%	71.8%	79.4%
Continuing Education	12%	14%	14%	10.8%	12.7%	19.7%	13.6%
Volunteering	3%	3%	4%	3.2%	3.3%	2.8%	1.8%
Military	2%	2%	1%	1.3%	0.8%	1.3%	0.7%
Not Seeking	1%	1%	1%	0.5%	0.5%	0.6%	0.3%
Still Seeking	6%	5%	5%	4.5%	11.0%	3.8%	4.3%
Average Salary	48,119	59,710	61,520	63,853	66,166	63,459	67,911

Undergraduate	2016	2017	2018	2019	2020	2021	2022
Success Rate	92%	93%	94%	94.3%	85.0%	95.8%	95.1%
Working	65%	68%	68%	70.8%	60.4%	67.3%	75.5%
Continuing Education	19%	19%	19%	16.6%	18.2%	23.2%	16.5%
Volunteering	5%	4%	5%	4.6%	5.0%	3.3%	2.0%
Military	2%	1%	1%	1.4%	0.9%	1.5%	0.8%
Not Seeking	1%	1%	1%	<1%	0.6%	0.6%	0.3%
Still Seeking	8%	7%	6%	5.7%	15.0%	4.2%	4.9%
Average Salary	46,451	48,418	48,921	54,348	56,892	59,886	66,126

Graduate	2016	2017	2018	2019	2020	2021	2022
Success Rate	98%	98%	97%	97.5%	96.6%	98.4%	98.3%
Working	93%	92%	90%	93.4%	93.3%	94.7%	96.0%
Continuing Education	2%	3%	5%	1.9%	2.3%	2.1%	0.6%
Volunteering	<1%	<1%	1%	1%	0.2%	0.5%	0.6%
Military	2%	3%	<1%	1%	0.6%	0.5%	0.6%
Not Seeking	<1%	<1%	<1%	<1%	0.2%	0.5%	0.6%
Still Seeking	2%	2%	3%	2.5%	3.1%	1.6%	1.7%
Average Salary	62,709	78,046	84,367	81,223	90,754	82,981	76,542



### **Longitudinal Comparison (Continued)**

### 2016-2019: A Era of Steady Growth

Data from 2016-2019 suggest that Gonzaga University graduates are well-equipped to enter the workforce and are successful in achieving their career and educational goals. A strong but gradual trend upward in the Outcomes Success Rates serves as evidence of this fact.

### 2020: The Impact of COVID-19

In 2020, the global pandemic and subsequent disruptive factors had an adverse, negative impact on the overall Outcomes Success Rate with undergraduate students recognizing an almost 10% decrease in the Outcomes Success Rate (89.0%). Graduate students at Gonzaga University, who are typically employed while earning their degrees, experienced only a slight 1% decrease to their Outcomes Success Rate.

### 2021-2022: Bouncing Back and Establishing Stability

Pre-pandemic First Destination Survey Outcomes Success Rates for undergraduate and graduate students revealed positive, steady growth with small increases each year. The class of 2020 absorbed the full impact of the global pandemic which was reflected in one of the lowest Outcomes Success Rates Gonzaga University has experienced to date. In 2021, the Outcomes Success Rate bounced back, experienced a full recovery, and boasted the highest Outcomes Success Rate (96.2%) we have experienced since collecting and reporting this data in accordance with the NACE guidelines. This year's Outcomes Success Rate of 95.7% is a .5% decrease from the previous year but seems to send the clear message that the economic and subsequent workforce is striving to achieve and establish stability in the job market.

